Veterans Affairs Spending

Itawamba County, MS (2023)

extension.msstate.edu/economic-profiles

Prepared by

Alan Barefield, Ph.D. Extension Professor, Department of Agricultural Economics

Andrew S. Rendon, Ph.D. Executive Director, Veterans and Military Affairs

Devon Mills, Ph.D.

Assistant Professor, Department of Agricultural Economics

Maxwell Haushalter

Student Assistant, Department of Agricultural Economics





United States Population/Expenditure Category

	2019	2020	2021	2022	2023
Veteran Population	19,119,131	19,465,698	19,088,805	18,522,638	18,182,789
Total VA Expenditures	\$202,404,735,805	\$217,953,742,328	\$224,121,984,595	\$266,753,154,539	\$284,672,959,337
Compensation & Pension Expenditures	\$97,637,686,281	\$104,566,124,781	\$111,805,034,327	\$134,608,478,955	\$145,586,029,084
Education/Voc Rehab/ Employment Exp	\$13,810,757,929	\$12,688,057,485	\$11,583,464,604	\$10,750,399,057	\$12,435,423,548
Insurance & Indemnities Expenditures	\$1,401,616,153	\$1,274,360,771	\$1,213,601,219	\$855,651,111	\$637,881,395
Unique Medical Patients	6,159,661	6,108,277	6,322,423	6,219,183	6,243,677
Medical Care Expenditures	\$77,802,983,515	\$86,807,908,368	\$88,217,521,161	\$103,704,023,717	\$109,011,445,872

Source: U.S. Department of Veterans Affairs, National Center for Veterans Analysis and Statistics

State of Mississippi Population/Expenditure Category

	2019	2020	2021	2022	2023
Veteran Population	186,702	185,462	182,774	181,855	179,584
Total VA Expenditures	\$2,046,100,126	\$2,227,333,457	\$2,260,382,789	\$2,718,673,694	\$2,940,538,816
Compensation & Pension Expenditures	\$1,026,348,169	\$1,108,022,586	\$1,187,540,916	\$1,437,256,938	\$1,554,275,041
Education/Voc Rehab/ Employment Exp	\$86,211,003	\$85,280,501	\$76,707,888	\$73,992,699	\$86,824,021
Insurance & Indemnities Expenditures	\$10,931,075	\$9,406,450	\$8,197,178	\$5,783,236	\$4,305,851
Unique Medical Patients	67,697	67,092	68,149	66,893	67,160
Medical Care Expenditures	\$886,074,097	\$969,665,615	\$975,859,857	\$1,165,841,329	\$1,265,407,000

Source: U.S. Department of Veterans Affairs, National Center for Veterans Analysis and Statistics

Itawamba County, MS Population/Expenditure Category

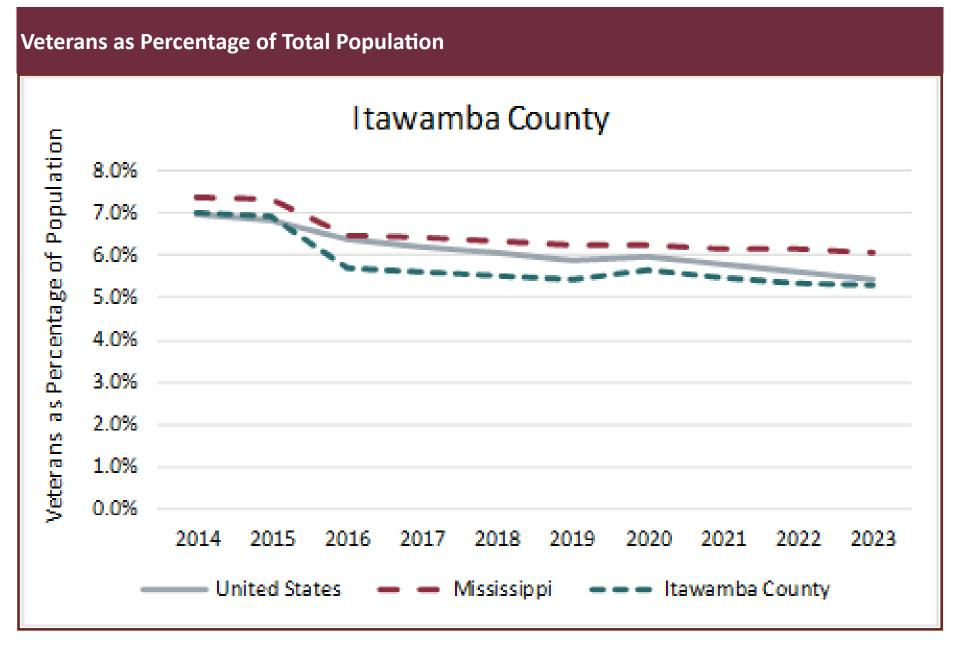
2019	2020	2021	2022	2023
1,268	1,317	1,302	1,274	1,260
\$10,949,229	\$11,610,189	\$12,470,507	\$14,713,088	\$16,192,115
\$7,447,085	\$7,003,262	\$8,491,628	\$9,932,207	\$11,108,916
\$586,542	\$481,838	\$504,681	\$556,571	\$573,526
\$67,523	\$57,606	\$39,637	\$63,802	\$5,687
372	383	402	408	426
\$2,848,079	\$4,067,483	\$3,434,561	\$4,160,508	\$4,503,986
	1,268 \$10,949,229 \$7,447,085 \$586,542 \$67,523	1,268 1,317 \$10,949,229 \$11,610,189 \$7,447,085 \$7,003,262 \$586,542 \$481,838 \$67,523 \$57,606 372 383	1,268 1,317 1,302 \$10,949,229 \$11,610,189 \$12,470,507 \$7,447,085 \$7,003,262 \$8,491,628 \$586,542 \$481,838 \$504,681 \$67,523 \$57,606 \$39,637 372 383 402	1,268 1,317 1,302 1,274 \$10,949,229 \$11,610,189 \$12,470,507 \$14,713,088 \$7,447,085 \$7,003,262 \$8,491,628 \$9,932,207 \$586,542 \$481,838 \$504,681 \$556,571 \$67,523 \$57,606 \$39,637 \$63,802 372 383 402 408

Source: U.S. Department of Veterans Affairs, National Center for Veterans Analysis and Statistics

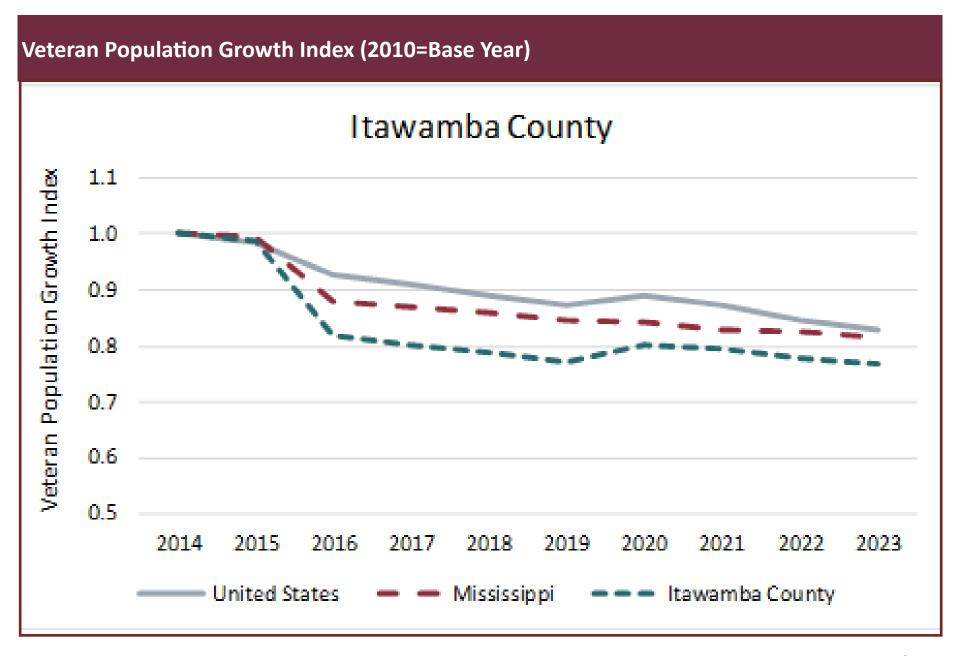
Itawamba County, MS Economic Impacts	Employment	Labor Income	Value Added	Industry Sales
Impact Type				
Direct Effect	40.2	\$2,711,636	\$2,717,849	\$4,641,010
Indirect Effect	5.0	\$109,166	\$187,839	\$584,591
Induced Effect	26.8	\$838,950	\$2,549,958	\$4,506,289
Total Effect	72.0	\$3,659,752	\$5,455,645	\$9,731,890
Specific Industry Effects				
Agriculture	0.7	\$6,441	\$7,685	\$15,177
Mining	0.0	\$26	\$238	\$4,830
Construction	0.4	\$20,780	\$25,707	\$79,763
Transportation, Insurance, Public Utilities	1.0	\$55,969	\$152,693	\$410,451
Trade	9.0	\$288,959	\$611,953	\$1,097,323
Service	18.3	\$440,472	\$1,771,918	\$3,201,538
Government	0.3	\$21,088	\$32,063	\$69,476

Itawamba County, MS State and Local Tax Revenues Tax Revenue Type	Revenue Amount
Income Taxes	\$52,939
Sales Taxes	\$217,489
Property Taxes	\$20
Other Taxes	\$49,587
Total State & Local Tax Revenues	\$320,035

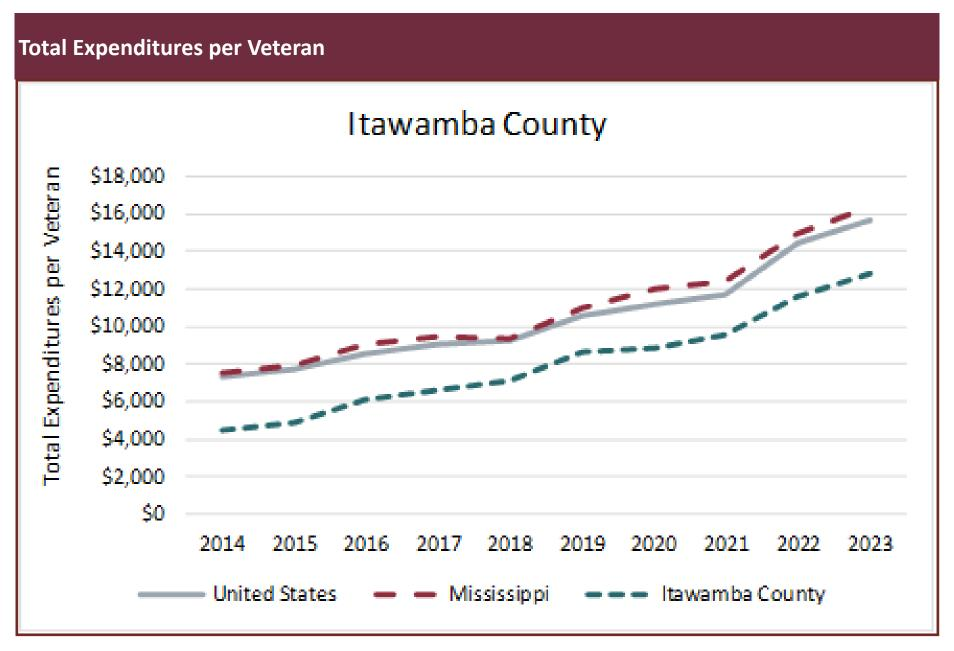
Itawamba County, MS Federal Tax Revenues Tax Revenue Type	Revenue Amount
Income Taxes	\$214,120
Social Insurance Taxes	\$472,610
Production & Import Taxes	\$13,201
Corporate Profits Taxes	\$56,711
Total Federal Tax Revenues	\$756,642



This graph depicts veterans as a percentage of the total population by the state/county of residence. Data were obtained from the National Center for Veterans Analysis and Statistics, U.S. Department of Veterans Affairs.

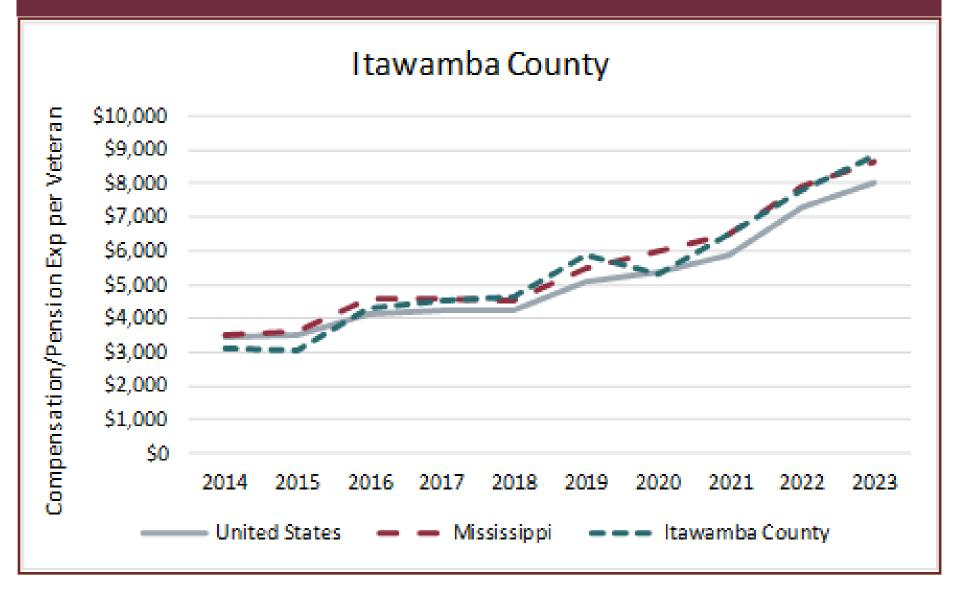


This graph depicts the growth of the veteran population as an index where the year 2012=100 by the state/county of residence. To calculate the index, each succeeding year's veteran population was divided by the 2012 veteran population. An index value above 1.0 indicates that the veteran population is growing; an index below 1.0 indicates that the veteran population is declining. Data were obtained from the National Center for Veterans Analysis and Statistics, U.S. Department of Veterans Affairs.

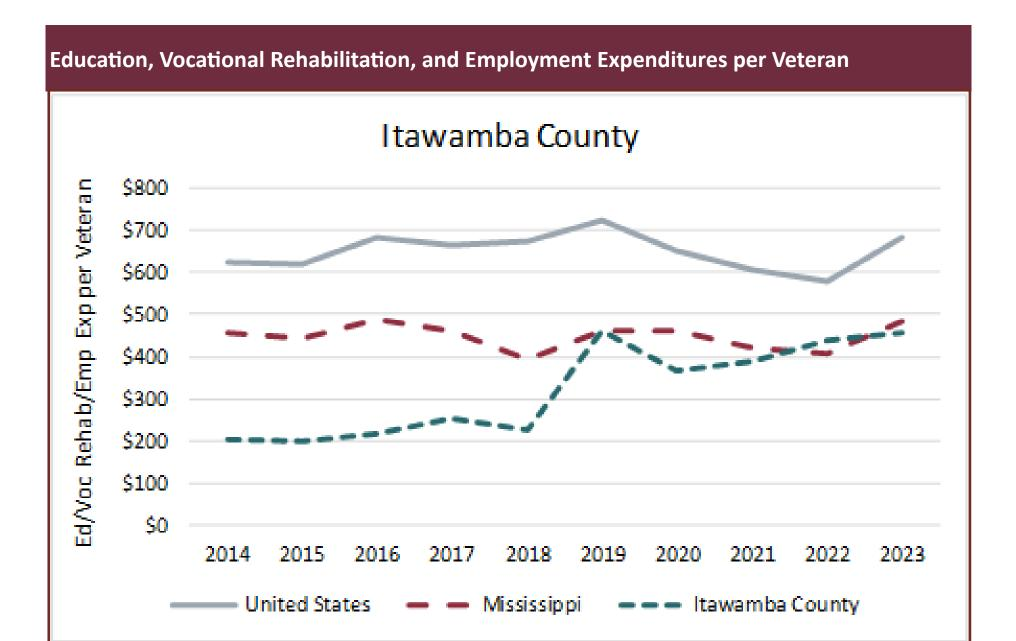


This graph depicts the average (mean) level of total expenditures per veteran by the state/county of residence. Categories included in Total Expenditures include *Compensation and Pension; Education and Vocational Rehabilitation and Employment; Insurance and Indemnities; Construction and Related Costs; General Operating Expenses; Loan Guaranty;* and *Medical Expenditures*. Data were obtained from the National Center for Veterans Analysis and Statistics, U.S. Department of Veterans Affairs.



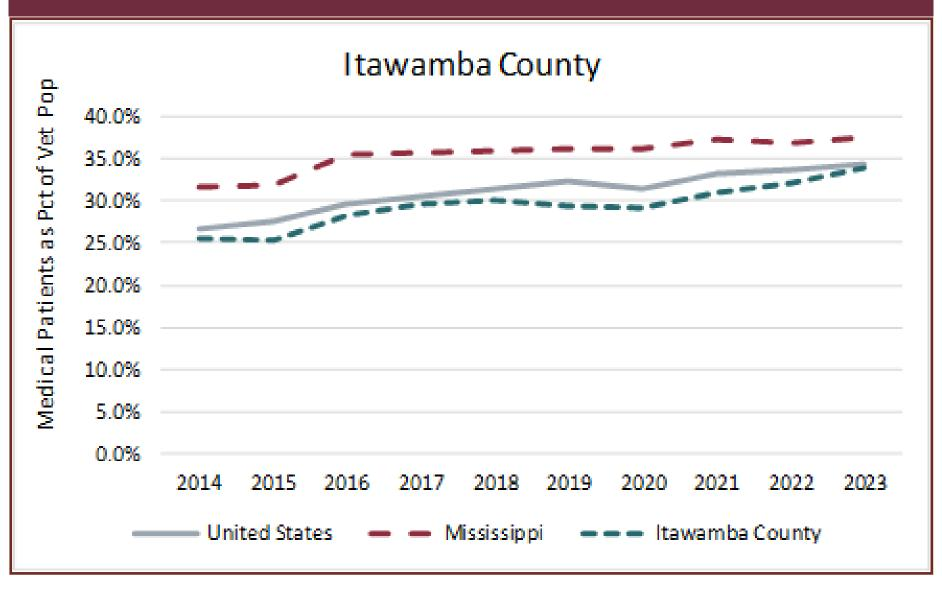


This graph depicts the average (mean) level of compensation and pension expenditures per veteran by the state/county of residence. This includes expenditures for compensation payments, pension payments, Dependency and Indemnity Compensation, and burial allowances. Most expenditures in this category reflect monthly payments to individuals. Data were obtained from the National Center for Veterans Analysis and Statistics, U.S. Department of Veterans Affairs.

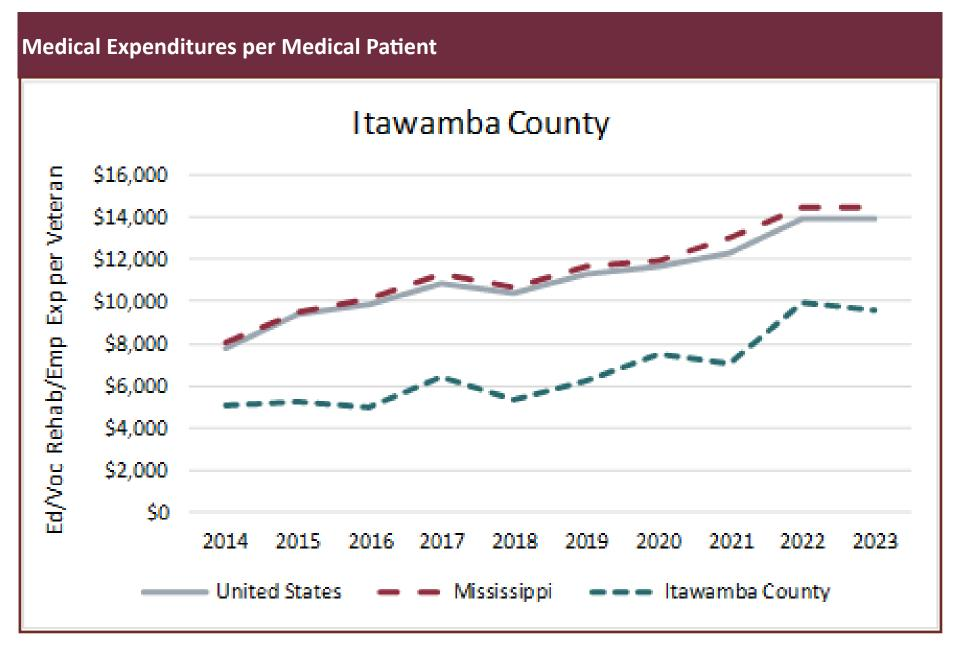


This graph depicts the average (mean) level of education, vocational rehabilitation, and employment expenditures per veteran by the state/county of residence. This includes expenditures for auto & adaptive equipment, specially adapted housing, *Chapter 35*, *Chapter 31*, *Chapter 32*, *Chapter 1606*, *Chapter 1607*, *Chapter 30*, and *Chapter 33* (these chapters are enumerated in the Data Key at the end of the publication). Data were obtained from the National Center for Veterans Analysis and Statistics, U.S. Department of Veterans Affairs.





This graph depicts the percentage of unique medical patients as a percentage of the total veteran population by the state/county of residence. Data were obtained from the National Center for Veterans Analysis and Statistics, U.S. Department of Veterans Affairs.



This graph depicts the average (mean) level of medical expenditures per unique medical patient by the state/county of residence. This includes expenditures for medical care, *General Post Fund*, medical and prosthetic research, miscellaneous accounts, and *Choice Act* funds. Data were obtained from the National Center for Veterans Analysis and Statistics, U.S. Department of Veterans Affairs.

Publication 3377-30 (POD-06-23)

By **Alan Barefield**, Extension Professor, Department of Agricultural Economics, **Andrew S. Rendon**, Executive Director, Veterans and Military Affairs, **Devons Mills**, Assistant Professor, Department of Agricultural Economics, and **Maxwell Haushalter**, Student Assistant, Department of Agricultural Economics.

Copyright 2024 by Mississippi State University. All rights reserved. This publication may be copied and distributed without alteration for nonprofit educational purposes provided that credit is given to the Mississippi State University Extension Service.

Mississippi State University is an equal opportunity institution. Discrimination in university employment programs, or activities based on race, color, ethnicity, sex, pregnancy, religion, national origin, disability, age, sexual orientation, gender identity, genetic information, status as a U.S. veteran, or any other status protected by applicable law is prohibited.

Extension Service of Mississippi State University, cooperating with U.S. Department of Agriculture. Published in furtherance of Acts of Congress, May 8 and June 30, 1914. ANGUS L. CATCHOT JR., Director